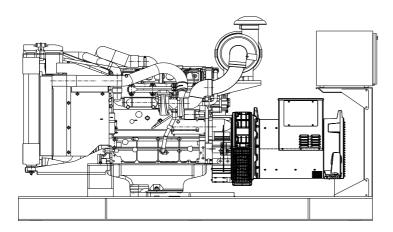
# **CUKUROVA** GENERATOR SYSTEMS

1500 Rpm, 50Hz, 400V

## Volvo TAD531GE diesel engine

## Sincro SK225ML alternator









## **Standard Generator Features**

- AMF, Automatic mains failure unit
- ♦ Heavy duty type, 4 cylinder, water cooled engine
- ♦ 50°C tropical type radiator
- Starter motor
- Lead acid battery
- Charging alternator
- > Battery charge redressor
- Heavy duty, brushless type alternator
- ♦ Base frame with anti-vibration units
- Industrial type silencers
- ♦ Flexible exhaust compensator
- Block water heater unit
- ♦ Control panel with digital-automatic main control module
- Fan, fan drive, charging alternator drive and all rotating parts covered
- Radiator matrix covered by metal mesh against the mechanical damages
- Fabricated and welded steel base frame
- Anti-vibration mountings
- Engine and alternator manufacturer test reports
- Factory load, performance and function tests

# **Optional Features**

- Automatic load transfer panel
- Automatic syncronization and power sharing systems
- Soundproof canopy
- Container type enclosers
- Road trailer
- Job-site trailer
- Protection circuit breaker
- ♦ Air start
- ♦ Remote type radiator
- ♦ Base fuel tank
- ♦ External type fuel tank
- Automatic fuel transfer system
- Residential silencer

Model	Standby		Prime	
	kVA	kW	kVA	kW
CJ110VS	111	89	100	80

## **APPLICATION DATA**

## **Volvo TAD531GE Engine**

	Featu	

The TAD531GE is a powerful, reliable and economical Generating Set diesel

#### **Durability & low noise levels**

Designed for easiest, fastest and most economical installation. Well-balanced to produce smooth and vibration-free operation with low noise level.

#### Low exhaust emission levels

The state of the art, high-tech injection and charging system with low internal losses contributes to excellent combustion and low fuel consumption. The TAD531GE is certified for EU Stage2 exhaust emission regulations.

#### Easy service & maintenance

Easily accessible service and maintenance points contribute to the ease of service of the engine.

Model	Standby kW		Prime kW	
	Gross	Net	Gross	Net
TAD531GE	102	98	92	88

## Cooling System

Tropical, heavy duty type Type

Ambient temperature, °C 50 Engine+Radiator coolant cap., Liters 19.7 Jacket coolant flow, Liters / sec 2.71

Efficient cooling system thermostatically controlled

♦Belt driven coolant pump

♦Fan quard

♦Belt guard

## **Technical Description**

- Optimized cast iron cylinder block with optimum distribution of forces
- Piston cooling for low piston temperature and reduced ring temperature
- ♦Drop forged connection rods
- ♦ Crankshaft hardened bearing surfaces and fillets for moderate load on main and bigend bearings
- ♦Keystone top compression rings for long service life
- ♦Replaceble valve guides and valve seats
- ♦Three PTO positions at flywheel end
- ◆Lift eyelets

## Fuel System

Type of injection system Direct injection

Fuel injection pump Bosh single injection pump

Total Fuel flow, Liter/h

Governor type Volvo Mechanical

- Six hole fuel injection nozzles
- Direct injection unit pumps
- ♦ Washable fuel prefilter with water seperator
- ♦Rotary low pressure fuel pump
- ♦Fine fuel filter of disposible type

## Features

- Governor with can-bus communication
- ◆Compact design
- ♦High power to weight ratio
- **Emissions** compliant
- ♦Noise optimized engine design

## **Fuel Consumption**

grams per kWh %100 Load 219 g/kWh

217 g/kWh %75 Load 221 g/kWh %50 Load %25 Load 244 g/kWh

## **Technical Specifications**

VOLVO Manufacturer Model TAD531GE

4 cycle, water-cooled, diesel engine Type

Number of cylinders In-line Cylinder arrangement Displacement, Liters 4.76 Bore X Stroke, mm 108 X 130 18:1 Compression Ratio Combustion System Direct injection

Turbocharged, air-to-air intercooled Aspiration Rotation Anti-clockwise viewed towards flywheel

Gross engine power, kWb 102 Fan Power, kWm 4 BMEP gross, bar 17 Exhaust gas temp.(after turbo), °C 557 Exhaust gas flow (after turbo),m3 / min 18.4

## **Lubricating System**

Pressurized Type Capacity, Liters 13 Lub oil pressure, bar 4

♦Oil dipstick

♦Full flow disposable spin-on oil filter, for extra high filtration Rotary type lubricating oil pump driven by crankshaft

## **Electrical System**

Alternator Bosh, 12 Volt, 55Amp Starter motor (DC) Bosh / EV 3.1 kW

## Sincro SK225ML Alternator

## Standard Features

#### **Electrical performance**

Class H insulation

Windings are vacumed under pressurized polyester resin and varnished Standard 12-wire re-connectable winding, 2/3 pitch

High efficiency and motor starting capacity

Model	Standby		Prime	
Model	kVA	kW	kVA	kW
SK225ML	121	96,8	110	88

#### Protection degree

Sincro alternators are standard IP23

All the rotating and electrically energized parts are fully guarded.

Higher protection degree can be supplied on request

#### Costruction

Single bearing design

Bearings are dimensioned for heavy duty

Steel frame

Cast iron flanges and shields

#### **Automatic Voltage Regulator**

**BL4U** automatic voltage regulator provides 1 % regulation and underspeed protection

#### **Transient features**

Transient voltage drop for rated step load at 0.8 power factor is less than 18%

#### Single phase operation

All brushless alternators can be connected for single pase use

#### Standards

Sincro alternators conforms to the main international standards and regulations:

IEC 34.1, IEC 34.5, IEC 34.22, EN55011, EN50081-1, EN50082-2

## **Technical Specifications**

Manufacturer SINCRO Model SK225ML

Type 4-Poles, Rotating Field, Brushless

Standby power at rated voltage, kVA Efficiency, % 91.1 Power factor 0.8 Phase 3 Frequency, Hz 50 Speed, Rpm 1500 400 Voltage, V Excitation Self excited Stator windings 2/3 Pitch factor

Regulation AVR, Automatic Voltage Regulator

 Voltage Regulator
 BL 4U

 Voltage Regulation, %
 ± 1

 THC
 < 2%</td>

 THF
 < 3%</td>

 Short circuit current
 >300 % In

 Insultion class
 H

 Leads
 12

Construction Single bearing, direct coupled

Connection WYE
Protection class IP23

## Optional Equipment

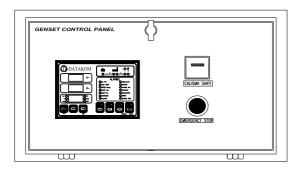
- ♦N° 3 Thermal contacts N.C. (N.O. On request)
- ♦Protection IP23
- ♦Protection IP44 (90 % of output power)
- ♦N° 1 PT100 on the beraing
- ◆Tropicialized winding
- ◆Device for parallel operation with other alternators
- ♦Space heaters 230V
- ♦N° 3 Thermistor PTC
- ♦N° 3 Thermoresistors PT100
- ♦N° 1 Potentiometer for voltage remote control
- ◆Special voltages

control panel CJ110VS

Features

## **Control Panel**

## Standard Equipments



- Datakom DKG digital automatic control module
- +Hourmeter
- ♦Emergency stop button

#### Phoumeter

# Input Functions display on LCD

Generator Volts Volts L1-N, L2-N, L3-N
Generator Volts Volts L1-L2, L2-L3, L3-L1

Generator Amps L1, L2, L3

Automatic mains failure with genset control and protection

Remote Start operation capability

Periodic maintenance request display 165 programmable parameters Battery backed-up real time clock Weekly operation schedule programs Daily, weekly, monthly exerciser Event logging with time stamp Statistical counters

Engine hours run counter

Configurable digital inputs: 7

Configurable relay outputs: 2

Output expansion capability
Small dimensions (155x115x48mm)

Analogue temperature and oil pressure inputs Genset KW and Power Factor measurement

Serial RS-232 data output for telemetry on PC Free MS-Windows remote monitoring SW Configurable analogue inputs: 2

Generator Frequency Hz

 Mains Volts
 Volts L1-N, L2-N, L3-N

 Mains Volts
 Volts L1-L2, L2-L3, L3-L1

Mains Frequency Hz
Engine Speed RPM
Plant Battery Volts
Engine Hours Run Hour

## **Optional Input Functions**

Engine Oil pressure kPa
Fuel level %
Engine Temperature °C

## Alarm Channels

Under/over generator voltage

Over-current

Under/over generator frequency

Under/over speed

Charge fail
Emergency stop
Low oil pressure

High engine temperature

Fail to start

Low/high DC battery voltage

Reverse power

Generator phase rotation error Generator short-circuit protection Loss of speed sensing signal

Mains out of limits

# **Datakom DKG Control Module**

#### Description

The DKG-300/309 series is a comprehensive AMF unit for a single generating operating in standby mode.

♦In AUTOMATIC position, DKG monitors mains phase voltages and controls the automatic starting, stopping and load transfer of the generating set in case of a mains failure and once the generator is running, it monitors internal protections and external fault inputs. If a fault condition occurs, the unit shuts down the engine automatically and indicates the failure source with the corresponding red led lamp.

The DKG-300/309 series provides a comprehensive set of digitally adjustable threshold levels, input and output configurations and operating sequences.
The unauthorized access to program parameters is prevented by the program lock input.All programs may be modified via front panel pushbuttons, and do not require an external unit.

♦ The fault conditions are considered in 2 categories as Warnings and Alarms. Measured values have separate programmable limits for warning and alarm conditions.

♦ The service request indicator lamp turns on at the expiration of either engine hours or time limits.

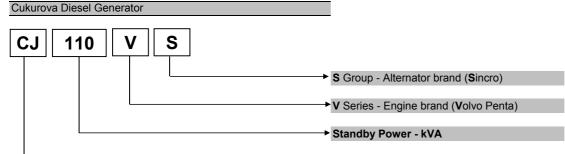
♦It is possible to monitor the operation of the system locally or remotely with the WINDOWS based PC utility program.

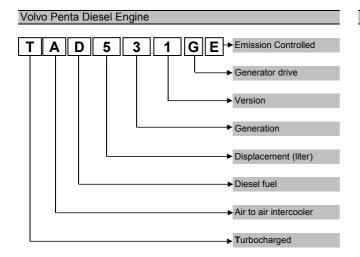
The unit is designed for front panel mounting. It is fitted into the cut-out with the steel spring removed. Connections are made with 2 part plug and socket connectors.

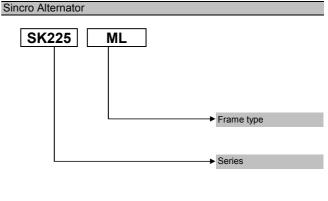
#### **Pushbutton Controls**

STOP / START AUTO, TEST, MANUAL LCD PAGE

# **Model Codes and General Information**







#### Information

**Power Ratings** 

Standby power rating is for the supply of emergency power at variable load for the duration of the non-avalaibality of the mains power supply. No overload capacity is available at this rating. A standby rated engine should be sized for an avarage load factor of 80% based on published standby rating for 500 operating hours per year. Standby ratings should never be applied except in true emergency power failure conditions.

**Prime power rating** is available for unlimited hours per year with a variable load of which the average engine load factor is 80% of the published power rating, incorporation of a 10% overload for 1 hour in every 12 hours of operation which permitted

**Continuous power rating** is available for continuous full load operation.No overload is permitted.

Acc. to ISO 3046/1, BS 5514, DIN6271

## Electric Formulas

Cukurova generator

Values	Formula		
kWe	kWm X E		
kWe	(U x I x 1.73 x pf) / 1000	kVA x pf	
kVA	(U x I x 1.73) / 1000	kWe / pf	
I (Amp)	(kWe x 1000) / (U x 1.73 x pf)	(kVA x 1000) / (U x 1.73)	
Frequency	( Rpm x N°Pole) / (2 x 60)		
Rpm	(2 x 60 x Frequency) / N°Pole		

 kWm:
 Mechanical Power
 I : Current (A)

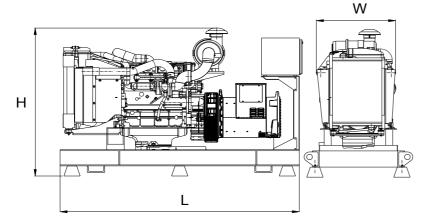
 kWe:
 Electrical Power
 U : Voltage (V)

 pf
 : Power factor
 kVA : Power

: Alternator efficiency Rpm: Revolutions per minute

## **General Dimensions**

## Standard Generator



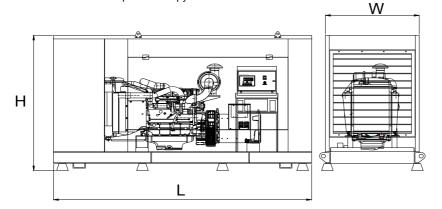
 Length, L
 2,6 m

 Heigth, H
 1,8 m

 Width, W
 1,1 m

Weight, Total 1390 kg

## Generator with Soundproof Canopy



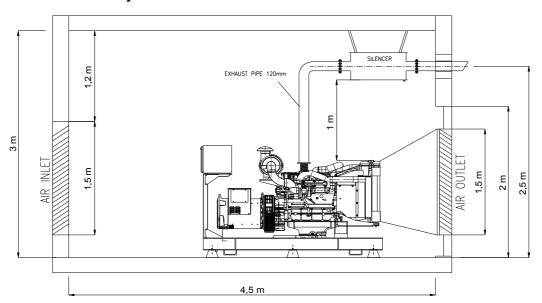
Length, L 3,1 m

Heigth, H 2 m

Width, W 1,1 m

Weight, Total 1700 kg

## **Generator Room Layout**



Above drawings dimensions and weights are only for guidence. For installation design of your specific application, necessary certified drawings, at site consultancy service as well as maintenance and installations manuals will be provided by Cukurova without any charge Specifications may change without notice



#### CUKUROVA JENERATOR SANAYII TICARET A.S.

Izmir Factory
Aegean Free Zone, Boss Sokak
No:11, Gaziemir - Izmir, Turkey
Tel: +90 232 252 2026
Fax: +90 232 252 2027

Istanbul Export Sales Office Ankara Yolu, Tuzla Tersane Kavşağı No:26 34947 Tuzla-Istanbul, Turkey Tel: +90 216 395 3460 Fax: +90 216 395 5453