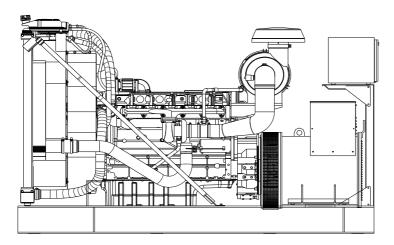
CUKUROVA GENERATOR SYSTEMS

1500 Rpm, 50Hz, 400V

Volvo TAD733GE diesel engine

Sincro SK250MM alternator









Standard Generator Features

- AMF, Automatic mains failure unit
- Heavy duty type, 6 cylinder, water cooled engine
- ♦ 50°C tropical type radiator
- Starter motor
- ♦ Lead acid battery
- Charging alternator
- Battery charge redressor
- Heavy duty, brushless type alternator
- > Base frame with anti-vibration units
- Industrial type silencers
- ♦ Flexible exhaust compensator
- Block water heater unit
- ♦ Control panel with digital-automatic main control module
- Fan, fan drive, charging alternator drive and all rotating parts covered
- Radiator matrix covered by metal mesh against the mechanical damages
- Fabricated and welded steel base frame
- Anti-vibration mountings
- Engine and alternator manufacturer test reports
- Factory load, performance and function tests

Optional Features

- Automatic load transfer panel
- Automatic syncronization and power sharing systems
- Soundproof canopy
- Container type enclosers
- Road trailer
- Job-site trailer
- ♦ Protection circuit breaker
- ♦ Air start
- ♦ Remote type radiator
- ♦ Base fuel tank
- ♦ External type fuel tank
- Automatic fuel transfer system
- Residential silencer

Model	Standby		Prime	
Wodel	kVA	kW	kVA	kW
CJ225VS	218	174,4	200	160

APPLICATION DATA

Volvo TAD733GE Engine

Stand	ard	Features	

The TAD733GE is a powerful, reliable and economical Generating Set Diesel built on the dependable in-line six design.

Low exhaust emission

The state of the art, high-tech injection and charging system with low internal losses contributes to excellent combustion and low fuel consumption.

The TAD733GE complies with EU Stage 2 and, TA-Luft exhaust emission regulations.

Easy service & maintenance

Easily accessible service and maintenance points contribute to the ease of service of the engine.

Engine and Block

- Piston cooling for low piston temperature and reduce ring temperature
- Drop forged steel connecting rods
- ♦Keystone top compression rings for long service life
- ♦Replaceable valve guides and valve seats
- ♦Three PTO positions at flywheel
- ◆Lift eyelets
- ♦Flywheel housing with connection acc.to SAE2
- ♦Flywheel for flexible coupling and sriction clutch
- Transport brackets
- ****
- **\$**

Technical Specifications

Manufacturer	VOLVO
Model	TAD733GE

Type 4 cycle, water-cooled, diesel engine

Number of cylinders 6

Cylinder arrangement Vertical in-line
Displacement, Liters 7.15
Bore X Stroke, mm 108 X 130
Compression Ratio 18.1:1
Combustion System Direct injection

Aspiration Turbocharged, air-to-air charge cooled Rotation Anti-clockwise viewed on flywheel

Gross engine power, kWb 201
Fan Power, kWm 6
BMEP gross, Mpa 2,3
Exhaust gas temp.(after turbo), °C 530
Exhaust gas flow (after turbo), m³ / min 37,2
Mean piston speed, m / s 6.5

Model	Standby kW		Prime kW	
Model	Gross	Net	Gross	Net
TAD733GE	201	195	181	175

Cooling System

Type Tropical, heavy duty type

Ambient temperature, °C 50 Engine+Radiator coolant cap., Liters 38 Jacket coolant flow, Liters / sec 3.0

- ♦Tropical radiator incl intercooler
- ♦Gear driven coolant pump
- ♦Fan hub

\$

Electrical System

 Alternator
 1x35A/24V,low left

 Starter motor (DC)
 Melco, 24V

 Starter motor power
 5,0kW

Fuel System

Type of injection system

Fuel injector

Governor type

Six hole fuel injection nozzles

Direct injection

Electronic unit injector

Heinzmann / EDC4

Heinzmann / EDC4

♦Direct injection unit pumps

\$

\$

Fuel Consumption

gram per kWhour %100 Load 219 g/kWh %75 Load 215 g/kWh %50 Load 216 g/kWh %25 Load 228 g/kWh

Lubricating System

Type Pressurized
Capacity, Liters 34
Lub oil pressure ,kPa 480

- ♦Rotary type lubrication oil pump driven by crankshaft
- ♦Full flow disposable spin-on oil filter, for extra high filtration
- Deep centre oil sump driven by the crankshaft
- Oil filter on top
- Ť

Sincro SK250MM Alternator

Standard Features

Electrical performance

Class H insulation

Windings are vacumed under pressurized polyester resin and varnished Standard 12-wire re-connectable winding, 2/3 pitch

High efficiency and motor starting capacity

Model	Standby		Prime	
Model	kVA	kW	kVA	kW
SK250MM	218	176	200	160

Protection degree

Sincro alternators are standard IP23

All the rotating and electrically energized parts are fully guarded.

Higher protection degree can be supplied on request

Costruction

Single bearing design

Bearings are dimensioned for heavy duty

Steel frame

Cast iron flanges and shields

Automatic Voltage Regulator

BL4 automatic voltage regulator provides 1 % regulation and underspeed protection

Transient features

Transient voltage drop for rated step load at 0.8 power factor is less than 18%

Single phase operation

All brushless alternators can be connected for single pase use

Standards

Sincro alternators conforms to the main international standards and regulations:

IEC 34.1, IEC 34.5, IEC 34.22, EN55011, EN50081-1, EN50082-2

Technical Specifications

Manufacturer SINCRO Model SK250MM

Type 4-Poles, Rotating Field, Brushless

Standby power at rated voltage, kVA Efficiency, % 91.9 Power factor 0.8 Phase 3 Frequency, Hz 50 Speed, Rpm 1500 400 Voltage, V Excitation Self excited Stator windings 2/3 Pitch factor

Regulation AVR, Automatic Voltage Regulator

 Voltage Regulator
 BL 4

 Voltage Regulation, %
 ± 1

 THC
 < 2%</td>

 THF
 < 3%</td>

 Short circuit current
 >300 % In

 Insultion class
 H

 Leads
 12

Construction Single bearing, direct coupled

Connection WYE
Protection class IP23

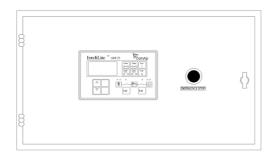
Optional Equipment

- ♦N° 3 Thermal contacts N.C. (N.O. On request)
- ♦Protection IP23
- ♦Protection IP44 (90 % of output power)
- ♦N° 1 PT100 on the beraing
- ◆Tropicialized winding
- ◆Device for parallel operation with other alternators
- ♦Space heaters 230V
- ♦N° 3 Thermistor PTC
- ♦N° 3 Thermoresistors PT100
- ◆N° 1 Potentiometer for voltage remote control
- ◆Special voltages

control panel CJ225VS

Control Panel

Standard Equipments



◆ComAp InteliLiteNT AMF25 digital automatic control module

◆Emergency stop button

•

٥

ComAp InteliLiteNT AMF25 Control Module

Description

- ♦The model AMF25 is an Automatic Mains Failure Control module.
- ◆The modul is used to monitor a mains supply and automaticlly start a standby generator set.
- The module also provides indication of operational status and fault conditions automaticly shutting down the genset and indicating failures by means of an LCD display, and appropriate flashing LED on the front panel.
- Selected timers and alarms can be altered by the user from the front panel.
- ♦Alterations to the system are made using USB and a PC. This interface also provides real time diagnostic facilities

Specifications

- ♦180mm x 120mm dimensions
- ♦Graphic 128 x 64 pixel display
- Developed 16-bit Microprocessor design
- ◆Easy comprehended display
- ♦LED mimic diagram
- ♦SMS messaging capability with suitable GSM Modem
- ◆PC software is MS Windows based and allows the operator to control the
- module from a remote location (with USB)
- ◆Easy pushbutton controls
- $\diamond \mbox{System}$ parameters can be adjusted manually from the front panel
- ♦kVA,kW ve Cosφ measurements
- ♦Communication with MODEM / Ethernet
- ♦Modbus RTU
- ♦User selectable RS232 or RS485 communications.
- ♦3 analog inputs, 7 digital inputs, 7 digital outputs

Pushbutton Controls

STOP / START AUTO, TEST, MANUAL MODE SELECTOR LCD PAGE Input Functions display on LCD

Generator Volts Volts L1-N, L2-N, L3-N
Generator Volts Volts L1-L2, L2-L3, L3-L1

Generator Amps L1, L2, L3

Generator Frequency Hz

 Mains Volts
 Volts L1-N, L2-N, L3-N

 Mains Volts
 Volts L1-L2, L2-L3, L3-L1

Mains FrequencyHzEngine SpeedRPMPlant Battery VoltsVoltsEngine Hours RunHour

Analog Input Functions

Engine Oil pressure kPa
Fuel Level %
Engine Temperature °C

Alarm Channels

Under/Over Generator Voltage

Over-Current

Under/Over Generator Frequency

Under/Over Speed Charge Fail Emergency Stop

Low Oil Pressure

High Engine Temperature

Fail to Start

Low/High DC Battery Voltage Generator Phase Rotation Error Loss of Speed Sensing Signal

Mains Out of Limits

Environmental Testing Standards

Electromagnetic Compatibility

BS EN 50081-2:1992 and EN 61000-6-4:2000 EMC, Emission Standards for the Industrial Environment

EN 61000-6-2:1999 EMC, Immunity Standards for the Industrial Environment

Temperature

Cold : BS EN 60068-2-1 to -20°C/-40°C

Hot : BS EN 60068-2-2 to 70°C

Electrical Safety

BS EN 60950 Low Voltage Dirctive/Safety of information technology

equipments, including electrical business equipment

Optional Accessories

RS232 Extension Board RS485 Extension Board

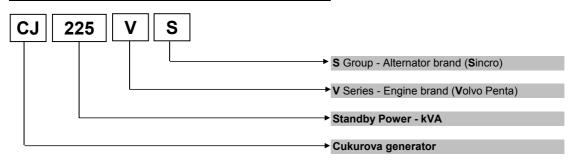
Ethernet Plug-in Module

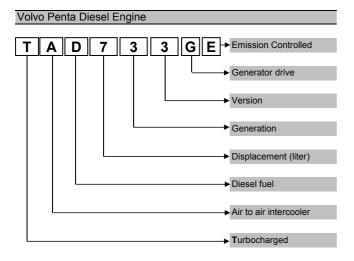
GSM Plug-in Module

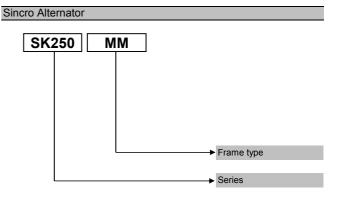
Remote Annunciator

Model Codes and General Information

Cukurova Diesel Generator







Information

Power Ratings

Standby power rating is for the supply of emergency power at variable load for the duration of the non-avalaibality of the mains power supply. No overload capacity is available at this rating. A standby rated engine should be sized for an avarage load factor of 80% based on published standby rating for 500 operating hours per year. Standby ratings should never be applied except in true emergency power failure conditions.

Prime power rating is available for unlimited hours per year with a variable load of which the average engine load factor is 80% of the published power rating, incorporation of a 10% overload for 1 hour in every 12 hours of operation which permitted

Continuous power rating is available for continuous full load operation.No overload is permitted.

Acc. to ISO 3046/1, BS 5514, DIN6271

Electric Formulas

Values	Formula		
kWe	kWm X E		
kWe	(U x I x 1.73 x pf) / 1000	kVA x pf	
kVA	(U x I x 1.73) / 1000	kWe / pf	
I (Amp)	(kWe x 1000) / (U x 1.73 x pf)	(kVA x 1000) / (U x 1.73)	
Frequency	(Rpm x N°Pole) / (2 x 60)		
Rpm	(2 x 60 x Frequency) / N°Pole		

 kWm:
 Mechanical Power
 I : Current (A)

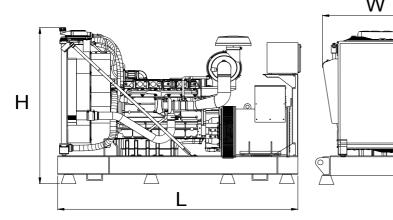
 kWe:
 Electrical Power
 U : Voltage (V)

 pf
 : Power factor
 kVA : Power

: Alternator efficiency Rpm: Revolutions per minute

General Dimensions

Standard Generator

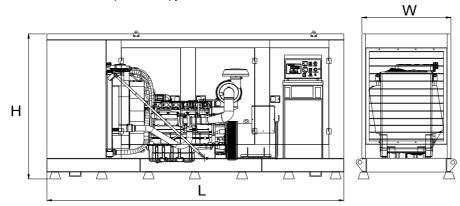


Length, L	2,8 m
Heigth H	2 0 m

Width, W 1,2 m

1840 kg Weight, Total

Generator with Soundproof Canopy

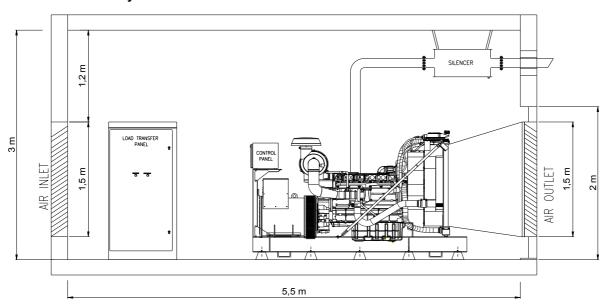


Length, L 3,5 m Heigth, H 2,2 m

Width, W 1,2 m

Weight, Total 2200 kg

Generator Room Layout



W



CUKUROVA JENERATOR SANAYII TICARET A.S.

Free Zone, Boss Sokak

<u>İstanbul Export Sales Office</u> Ankara Yolu, Tuzla Tersane Kavşağı No:26 34947 Tuzla-İstanbul, Turkey +90 216 395 5453