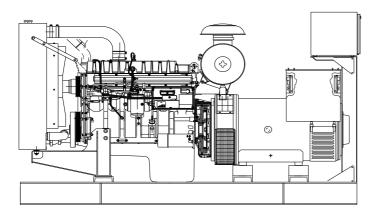
CUKUROVA GENERATOR SYSTEMS

1500 Rpm, 50Hz, 400V

Perkins 1206A-E70TTAG2 diesel engine Newage/Stamford UCDI274J alternator









Standard Generator Features

- AMF, Automatic mains failure unit
- Heavy duty type, 6 cylinder, water cooled engine
- ♦ 51°C tropical type radiator
- Starter motor
- Lead acid battery
- Charging alternator
- > Battery charge redressor
- Heavy duty, brushless type alternator
- Base frame with anti-vibration units
- Industrial type silencers
- ♦ Flexible exhaust compensator
- Block water heater unit
- ♦ Control panel with digital-automatic main control module
- Fan, fan drive, charging alternator drive and all rotating parts covered
- Radiator matrix covered by metal mesh against the mechanical damages
- Fabricated and welded steel base frame
- Anti-vibration mountings
- Engine and alternator manufacturer test reports
- Factory load, performance and function tests

Optional Features

- Automatic load transfer panel
- Automatic syncronization and power sharing systems
- Soundproof canopy
- Container type enclosers
- Road trailer
- ♦ Job-site trailer
- Protection circuit breaker
- ♦ Air start
- ♦ Remote type radiator
- ♦ Base fuel tank
- ♦ External type fuel tank
- Automatic fuel transfer system
- Residential silencer

Model	Star	Standby		Prime	
Woder	kVA	kW	kVA	kW	
CJ250PN	250	200	225	180	

APPLICATION DATA

Perkins 1206A-E70TTAG2 Engine

Standard	Features	

High Performance Productive Power

◆Electronic high pressure common rail system gives consistent, reliable high performance.

Constant electronic engine management and monitoring enable precise fuel metering and injection timing to ensure reliable low temperature starting, superb economy with performance and very close governing.

Quiet, Clean Power

◆A rigid structure minimises noise transmission and helically cut gears provide quiet power transfer to auxiliaries.

♦ Forced induction and electronic fuel injection control combine to reduce combustion noise while electronically optimised fuel/air mixing ensures complete combustion resulting in virtually smoke free operation with emissions capability matching current and future emissions legislation.

Durable Power

♦Flat bottomed, isolated, aluminium sump

◆Series turbocharging with smart wastegate available on all ratings

⋄ Tropical radiator as standard ensures optimal cooling performances all year round in any state

Reliable Power

◆Innovative filter design – ensures maximum protection of the engine

 Electronic safety shutdown option protects the engine while event and fault warning codes protect operations.

Technical Specifications

Manufacturer	PERKINS
Model	1206A-E70TTAG2

Type 4 cycle, water-cooled, diesel engine

Number of cylinders 6

Cylinder arrangement Vertical In-line
Displacement, Liters 7.01
Bore X Stroke, mm 105 X 135
Compression Ratio 15.8:1
Combustion System Direct injection

Aspiration Turbocharged, air to air charge cooled Rotation Anti-clockwise, viewed on flywheel

Gross engine power, kWb 226,1
Fan Power, kWm 9
BMEP gross, bar 25.81
Combustion air flow, m³ / min 13,7
Exhaust gas temp.(after turbo), °C 491,2

Combustion air flow, m³ / min 13,7 Exhaust gas temp.(after turbo), °C 491,2 Exhaust gas flow (after turbo),m³ / min 30.21 Mean piston speed, m / s 6.35

Cooling System

Type Tropical, heavy duty type
Ambient temperature, °C 50 (55 C for prime power)

Engine+Radiator coolant cap., Liters 25 Pressure cap setting, kPa 70

Thermostatically controlled cooling system with belt-driven circulating pump and 724 mm belt-driven fan

◆Radiator mounted with all guards and pipes

Air/air charge cooler incorporated in radiator

◆Coolant filter/conditioner

Model	Standby kW		Prime kW	
Wodel	Gross	Net	Gross	Net
1206A-E70TTAG2	226,1	217,1	204,2	195,2

Lubricating System

Type Pressurized
Capacity, Liters 16
Lub oil pressure (min), kPa 545
◆Aluminium sump sump with filler and disptick

♦Full-flow spin-on filter

♦Tube-type oil cooler thermostatically controlled

Fuel System

Type of injection system Common Rail
Fuel atomiser Denso G3S
Fuel Injection Pump Denso HP4

Delivery/hour at 1500rev/min, Liters TBA
Governor type Electronic

◆Electronic governing to ISO3046-4 with stand alone isochronous or load sharing capabilities

◆Electronic ECM

_

Electrical System

 Alternator
 12 Volt , 100 Amp

 Starter motor (DC)
 12 Volt , 5kW

◆Electronic Control Module mounted on engine with wiring looms and sensors

♦3 level engine protection system

Fuel Consumption	1		
liters per hour	%110 Load	56,6 L	
	%100 Load	51,0 L	
	%75 Load	38,0 L	
	%50 Load	25,5 L	
grams per kWh	%110 Load	211.7 g/kWh	
	%100 Load	209.7 g/kWh	
	%75 Load	208,2 g/kWh	
	%50 Load	209.6 g/kWh	

CJ275PN Technical Data Sheet 180102 - Page2

Newage/Stamford UCDI274J Alternator

Standard Features

Winding&Electrical Performance

All generator stators are wound to 2/3 pitch. This eliminates triplen (3rd, 9th, 15th...) harmonics on the voltage waveform and is found to be the optimum design for trouble-free supply of non-linear loads. The 2/3 pitch design avoids excessive neutral currents sometimes seen with higher winding pitches, when in parallel with the mains. A fully connected damper winding reduces oscillations during paralelling. This winding, with the 2/3 pitch and carefully selected pole and tooth designs, ensures very low waveform distortion.

SX460 AVR

With this self-excited control system the main stator supplies power via the Automatic Voltage Regulator (AVR) to the exciter stator. The high efficiency semiconductors of the AVR ensure positive build-up from initial low levels of residual voltage.

The exciter rotor output is fed to the main rotor through a three-phase full-wave bridge rectifier. This rectifier is protected by a surge suppressor against surges caused, for example, by short circuit.

Terminals&Terminal Box

Standard generators are 3-phase reconnectable with 12 ends brought out to the terminals, which are mounted on a cover at the non-drive end of the generator. A sheet steel terminal box contains the AVR and provides ample space for the customers wiring and gland arrangements. It has removable panels for easy access.

Shaft&Keys

All generator rotors are dynamically balanced to better than BS6861:Part 1 Grade 2.5 for minimum vibration in operation.

Insulation / Impregnation

The insulation system is class 'H'

All wound components are impregnated with materials and processes designed specifically to provide the high build required for static windings and the high mechanical strength required for rotating components.

Standards

Stamford industrial generators meet the requirements of BS EN 60034 and the relevant section of other international standards such as BS5000,VDE0530, NEMA MG1-32, IEC34, CSA C22.2-100, AS1359 Other standards and certifications can be considered on request

Quaility Assurance

Generators are manufactured using production procedures having a quality assurance level to BS EN ISO 9001.

The stated voltage regulation may not be maintained in the presence of certain radio transmitted signals. Any change in performance will fall within the limits of Criteria 'B' of EN 61000-6-2:2001. At no time will the steady-state voltage regulation exceed 2%.

Model	Star	Standby Prime		me
Model	kVA	kW	kVA	kW
UCDI274J	260	208	230	184

Technical Specifications

Standby power at rated voltage, kVA

Manufacturer NEWAGE / STAMFORD

Model UCDI274J

Type 4-Poles, Rotating Field, Brushless

Efficiency, % 92,20% Power factor 0.8 Phase 3 50 Frequency, Hz Speed, Rpm 1500 Voltage, V 380/415 Excitation Self excited Stator windings 2/3 Pitch factor

Regulation AVR, Automatic Voltage Regulator

Voltage Regulator SX460

 Voltage Regulation, %
 ± 1

 R.F.I Suppression
 BS EN 61000-6-2 & BS EN 61000-6-4

VDE0875G, VDE 0875N

Waveform distortion No Load <1.5% Non distorting balanced

linear load<5.0%

Rotor Dynamic balanced

 Overspeed, Rpm
 2250

 Short circuit current
 < 300%</td>

 TIF
 Less than 50

Insultion class H

Construction Single bearing, direct coupled

Coupling Flexible

Stator winding Double layer concentric

Connection WYE
Protection class IP23
Cooling air volume,m³ / sec 0.58

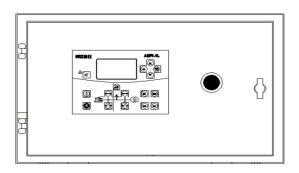
Optional Equipment

- Optional Permanent Magnet Generator (PMG) provides an isolated power supply to the excitation control system
- ♦Anti Condensation Heaters
- ♦Air Filters
- ♦Power Factor Controller
- ◆Diode Failure Unit
- ♦Excitation Loss Module
- ♦Manual Voltage Regulator
- ♦SX421 AVR with 3 Phase Sensing and improved Regulation 0.5%
- ♦MX341 (PMG) 1% Regulation with 2 Phase Sensing
- ♦MX321 (PMG) with 3 Phase Sensing and improved Regulation 0.5%

control panel CJ250PN

Control Panel

Standard Equipments



- ♦ AMF 3.4L graphical LCD display with white back light
- Emergency stop button

AMF 3.4L Control Module

Description

- ♦ The model AMF 3.4L is an automatic mains failure control module.
- The modul is used to monitor a mains supply and automaticly start a standby generator set.
- ♦The module also provides indication of operational status and fault conditions
- ◆automaticly shutting down the genset and indicating failures by means of an LCD display, and appropriate flashing LED on the front panel.
- Selected timers and alarms can be altered by the user from the front panel.
- ♦Phase sequence detection and reverse power detection.
- ♦Real time clock and time stamped alarm logging

Specifications

- ♦17,85mm x 125,6mm dimensions
- ♦128x64 screen LED display.
- ♦IP52
- ◆Easy comprehended display .
- ♦LED mimic diagram
- Easy pushbutton controls
- System parameters can be adjusted manually from the front panel
- kVA,kW ve cosφ measurements
- ◆Recording of the last 15 failure alarm.
- Battery saving sleep mode function.
- ◆Pre-glow heater control
- ♦True RMS voltage and current measurements for mains and generator.
- 8 digital inputs, 6 digital outputs (Dry Contact)

Pushbutton Controls

STOP / START AUTO, TEST, MANUAL LCD PAGE

Input Functions display on LCD

Volts L1-N, L2-N, L3-N Generator Volts Generator Volts Volts L1-L2, L2-L3, L3-L1

Generator Amps Amps L1, L2, L3

Generator Frequency Hz

Volts L1-N, L2-N, L3-N Mains Volts Mains Volts Volts L1-L2, L2-L3, L3-L1

Mains Kva,Kw,Kvar,Kvarh L1-N, L2-N, L3-N Generator Kva, Kw, Kvar, Kvarh L1-N, L2-N, L3-N

Power Factor cosq Mains Frequency Hz RPM **Engine Speed** Plant Battery Volts Volts Engine Hours Run Hour

Optional Functions

Engine Oil pressure kPa **Engine Temperature** °C

Service Hours Timing Function

SCADA Interface For Monitoring And Remote System Programing

(SMS options) GSM Modem Interface

Remote Start-Stop Interface

Modbus Rtu Communication Interface Port

Alarm Channels

Engine Start/Stop Failure

Over-Current

Under/Over Generator Frequency

Under/Over Speed

Charge Fail

Emergency Stop

Low Oil Pressure

High Engine Temperature

Under/Over Generator Voltage

Loss Of Speed Sensing Signal

Mains Out Of Limits

Environmental Testing Standards

CJ275PN Technical Data Sheet 180102 - Page4

Electromagnetic Compatibility


K-Q TSE ISO 9000

Temperature Cold: -25°C

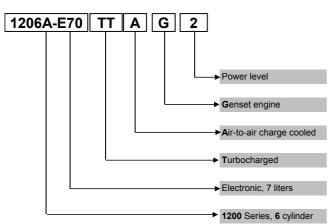
Hot : + 70°C Humidity

%10-95 non-condesing

Model Codes and General Information



Perkins 1200 Series Diesel Engine



Information

Power Ratings

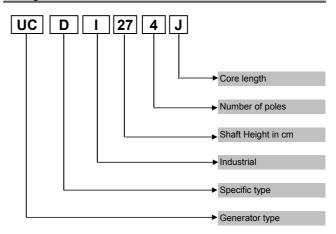
Standby power rating is for the supply of emergency power at variable load for the duration of the non-avalaibality of the mains power supply. No overload capacity is available at this rating. A standby rated engine should be sized for an avarage load factor of 80% based on published standby rating for 500 operating hours per year. Standby ratings should never be applied except in true emergency power failure conditions.

Prime power rating is available for unlimited hours per year with a variable load of which the average engine load factor is 80% of the published power rating, incorporation of a 10% overload for 1 hour in every 12 hours of operation which permitted

Continuous power rating is available for continuous full load operation.No overload is permitted.

Acc. to ISO 3046/1, BS 5514, DIN6271

Newage / Stamford Alternator



Electric Formulas

Values	Formula		
kWe	kWm X E		
kWe	(U x I x 1.73 x pf) / 1000	kVA x pf	
kVA	(U x I x 1.73) / 1000	kWe / pf	
I (Amp)	(kWe x 1000) / (U x 1.73 x pf)	(kVA x 1000) / (U x 1.73)	
Frequency	(Rpm x N°Pole) / (2 x 60)		
Rpm	(2 x 60 x Frequency) / N°Pole		

 kWm:
 Mechanical Power
 I : Current (A)

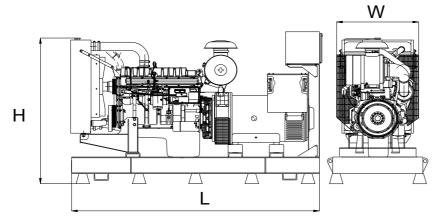
 kWe:
 Electrical Power
 U : Voltage (V)

 pf
 : Power factor
 kVA : Power

: Alternator efficiency Rpm: Revolutions per minute

General Dimensions

Standard Generator

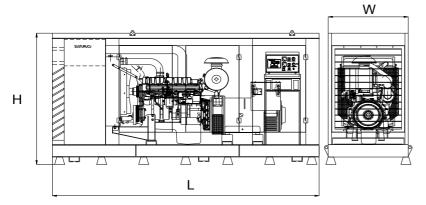


Length, L 2,75 m Heigth, H 1,7 m

Width, W 1,15 m

Weight, Total 2200 kg

Generator with Soundproof Canopy



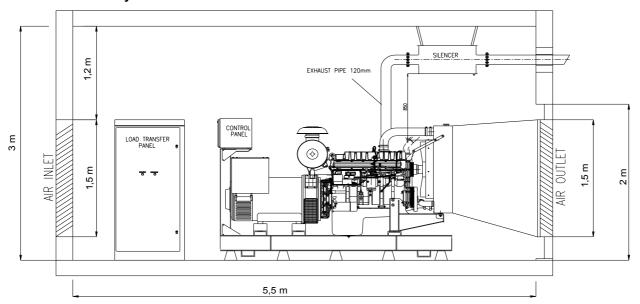
Length, L 3,45 m

Heigth, H 2,15 m

Width, W 1,2 m

Weight, Total 2950 kg

Generator Room Layout



Above drawings dimensions and weights are only for guidence. For installation design of your specific application, necessary certified drawings, at site consultancy service as well as maintenance and installations manuals will be provided by Cukurova without any charge Specifications may change without notice



ÇUKUROVA JENERATÖR SANAYİİ TİCARET A.Ş.

Head Office Ankara Caddesi No:194

Bornova / İzmir Tel : +90 232 252 20 26 Fax : +90 232 252 20 27

E-5 Yan yol üzeri Orta Mah. Kanuni Sokak No:1 Kartal / İstanbul Tel : +90 216 625 15 00 Fax: +90 216 451 22 30 istanbul@cukurovapower.co

Adana Zeytinli Mah. T.Cemal Beriker Blv. No:695 Seyhan / Adana Tel:+90 322 441 00 99 Fax: +90 322 441 11 21