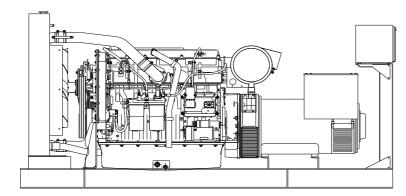
CUKUROVA GENERATOR SYSTEMS

1500 Rpm, 50Hz, 400V

Perkins 2206A-E13TAG2 diesel engine

Newage/Stamford HCI444E alternator









Standard Generator Features

- AMF, Automatic mains failure unit
- Heavy duty type, 6 cylinder, water cooled engine
- ♦ 50°C tropical type radiator
- Starter motor
- ♦ Lead acid battery
- Charging alternator
- ♦ Battery charge redressor
- Heavy duty, brushless type alternator
- > Base frame with anti-vibration units
- Industrial type silencers
- Flexible exhaust compensator
- Block water heater unit
- ♦ Control panel with digital-automatic main control module
- Fan, fan drive, charging alternator drive and all rotating parts covered
- Radiator matrix covered by metal mesh against the mechanical damages
- ♦ Fabricated and welded steel base frame
- Anti-vibration mountings
- Engine and alternator manufacturer test reports
- ♦ Factory load, performance and function tests

Optional Features

- Automatic load transfer panel
- Automatic syncronization and power sharing systems
- Soundproof canopy
- Container type enclosers
- ♦ Road trailer
- Job-site trailer
- ♦ Protection circuit breaker
- ♦ Air start
- ♦ Remote type radiator
- ♦ Base fuel tank
- ♦ External type fuel tank
- Automatic fuel transfer system
- Residential silencer

Model	Standby		Prime	
	kVA	kW	kVA	kW
CJ400PN	400	320	350	280

APPLICATION DATA

Perkins 2206A-E13TAG2 Engine

Standard Features	

Economic power

Mechanically operated unit fuel injectors with electronic control,combined with carefully matched turbocharging,give excellent fuel atomisation and combustion with optimum economy

Low emissions result from electronic control of fuel injected.

Reliable power

Developed and tested using the latest engineering techniques and finite element analysis for high reliability, low oil usage and low wear rates.

High compression ratios ensure clean rapid starting in all conditions.

Perkins global product support is designed to enhance the customer.
 experience of owning a Perkins powered machine.

Compact and efficient power

Exceptional power to weight ratio and compact size gives optimum power for ease of installation and more cost effective transportation.

Designed to provide excellent service access for ease of maintenance.

Standards

♦ UK MOD, BS5750, ISO9001, BS5514/1-1982, ISO 3046/1, ISO 8528/1

Model	Standby kW		Prime kW	
Model	Gross	Net	Gross	Net
2206A-E13TAG2	368,4	348,9	324,2	305,3

Lubricating System

Type Pressurized
Cubic capacity, Liters 12,5
Lub oil pressure (min), bar 2

*Wet sump with filler and dipstick
Full-flow replaceable 'Ecoplus' filter

Fuel System

Type of injection system MEUI Fuel injecter MEUI lift pump delivery, litres/hour 480

Oil cooler integral with filter header

Governor type Electronic, governing to ISO 8528-5

class G2

 Mechanically actuated electronically controlled unit fuel injectors with full authority electronic control

◆Replaceable 'Ecoplus' fuel filter elements with primary filter/water separator

♦Fuel cooler

Technical Specifications

Manufacturer PERKINS
Model 2206A-E13TAG2

Type 4 cycle, water-cooled, diesel engine

Number of cylinders

Cylinder arrangement Vertical in-line
Displacement, Liters 12.5
Bore X Stroke, mm 130 X 157
Compression Ratio 16.3:1
Combustion System Direct injection

Aspiration Turbocharged, air-to-air charge cooled Rotation Anti-clockwise viewed on flywheel

Gross engine power, kWb 368,4
Exhaust gas flow (after turbo),m³ / min 64,8
BMEP gross, bar 19
Combustion air flow, m³ / min 23.6
Exhaust gas temp.(after turbo), °C 630

Electrical System

Type 24 Volt negative earth

Starter motor (DC) 24 Volt Starter motor power 7.8 kW

♦ECM mounted on engine with wiring looms and sensors

♦3 level engine protection system

Fuel Consumption

liters per hour	%110 Load	80 L
	%100 Load	71 L
	%75 Load	54 L
	%50 Load	37 L
grams per kWh	%110 Load	195 g/kWh
	%100 Load	196 g/kWh
	%75 Load	198 g/kWh
	%50 Load	203 g/kWh

Cooling System

Type Tropical, heavy duty type

Ambient temperature, °C 50
Cooling fan air flow, m³/min 654
Jacket coolant flow, Liters / sec 5.3

- ♦Gear-driven circulating pump
- Mounted belt-driven pusher fan
- ◆Radiator supplied loose incorporating air-to-air charge cooler
- ♦System designed for ambients up to 50°C

Optional Equipments

- Additional speed sensor
- ♦Temperature and pressure sensors for gauges
- Air filter rain hood
- ♦Twin starters/facility for second starter
- ◆Electric hours counter

Newage/Stamford HCI444E Alternator

Standard Features

Winding&Electrical Performance

All generator stators are wound to 2/3 pitch. This eliminates triplen (3rd, 9th, 15th...) harmonics on the voltage waveform and is found to be the optimum design for trouble-free supply of non-linear loads. The 2/3 pitch design avoids excessive neutral currents sometimes seen with higher winding pitches, when in parallel with the mains. A fully connected damper winding reduces oscillations during paralelling. This winding, with the 2/3 pitch and carefully selected pole and tooth designs, ensures very low waveform distortion.

AS440 AVR

With this self-excited system the main stator provides power via the Automatic Voltage Regulator (AVR) to the exciter stator. The high efficiency semi-conductors of the AVR ensure positive build-up from initial low levels of residual voltage.

The exciter rotor output is fed to the main rotor through a three-phase full-wave bridge rectifier. The rectifier is protected by a surge suppressor against surges caused, for example, by short circuit or out-of-phase paralleling.

The SY440 will support a rouge of electronic accessories, including a 'droop'.

The SX440 will support a range of electronic accessories, including a 'droop' Current Transformer (CT) to permit parallel operation with other ac generators. If 3-phase sensing is required with the self-excited system, the SX421 AVR must be used.

Terminals&Terminal Box

Standard generators are 3-phase reconnectable with 12 ends brought out to the terminals, Which are mounted on a cover at the non-drive end of the generator. A sheet steel terminal box contains the AVR and provides ample space for the customers wiring and gland arrangements. It has removable panels for easy access.

Shaft&Kevs

All generator rotors are dynamically balanced to better than BS6861:Part 1 Grade 2.5 for minimum vibration in operation. Two bearing generators are balanced with a half key.

Insulation / Impregnation

The insulation system is class 'H'

All wound components are impregnated with materials and processes designed specifically to provide the high build required for static windings and the high mechanical strength required for rotating components.

Standards

Newage Stamford industrial generators meet the requirements of **BS EN** 60034 and the relevent section of other international standards such as **BS5000,VDE0530, NEMA MG1-32, IEC34, CSA C22.2-100, AS1359** Other standards and certifications can be considered on request

Quaility Assurance

Generators are manufactured using production procedures having a quality assurance level to BS EN ISO 9001.

Model	Standby		Prime	
Model	kVA	kW	kVA	kW
HCI444E	400	320	350	280

Technical Specifications

Standby power at rated voltage, kVA

Manufacturer NEWAGE / STAMFORD

Model HCI444E

Type 4-Poles, Rotating Field, Brushless

400

Efficiency, % %92 7 Power factor 0.8 Phase 3 50 Frequency, Hz Speed, Rpm 1500 Voltage, V 380/415 Excitation Self excited Stator windings 2/3 Pitch factor

Regulation AVR, Automatic Voltage Regulator

Voltage Regulator AS440
Voltage Regulation, % ± 1

R.F.I Suppression BS EN 61000-6-2 & BS EN 61000-6-4

VDE0875G, VDE 0875N

Waveform distortion No Load <1.5% Non distorting balanced

linear load<5.0%

Rotor Dynamic balanced

 Overspeed, Rpm
 2250

 Short circuit current
 < 300%</td>

 TIF
 Less than 50

Insultion class H

Construction Single bearing, direct coupled

Coupling Flexible

Stator winding Double layer concentric

Connection WYE
Protection class IP23
Cooling air volume,m³/sec 0.8

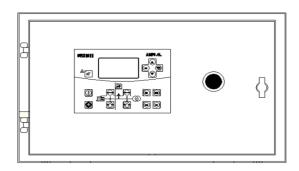
Optional Equipment

- Optional Permanent Magnet Generator (PMG) provides an isolated power supply to the excitation control system
- Anti Condensation Heaters
- ♦Air Filters
- ♦Temperature Indication RTD's
- ♦Winding Protection Thermistors
- ♦Quadrature Droop kit for Parallel Operation
- SX421 AVR with 3 Phase Sensing and improved Regulation 0.5%
- ♦MX341 (PMG) 1% Regulation with 2 Phase Sensing
- $^{\diamond}\text{MX321}$ (PMG) with 3 Phase Sensing and improved Regulation 0.5%

control panel CJ400PN

Control Panel

Standard Equipments



- ◆ AMF 3.4L graphical LCD display with white back light
- Emergency stop button
- ٥
- **\$**
- **♦**
- **\$**
- **\$**

AMF 3.4L Control Module

Description

- ♦ The model AMF 3.4L is an automatic mains failure control module.
- ♦The modul is used to monitor a mains supply and automaticly start a ♦standby generator set.
- $\ensuremath{\diamond}\xspace$ The module also provides indication of operational status and fault conditions
- ◆automaticly shutting down the genset and indicating failures by means of an LCD display, and appropriate flashing LED on the front panel.
- Selected timers and alarms can be altered by the user from the front panel.
- Phase sequence detection and reverse power detection.
- ♦Real time clock and time stamped alarm logging

Specifications

- ٥
- ♦17,85mm x 125,6mm dimensions
- ♦128x64 screen LED display.
- ◆IP52
- ◆Easy comprehended display .
- ♦LED mimic diagram
- Easy pushbutton controls
- System parameters can be adjusted manually from the front panel
- ♦kVA,kW ve cosφ measurements
- ♦Recording of the last 15 failure alarm.
- ♦Battery saving sleep mode function.
- ◆Pre-glow heater control
- ♦True RMS voltage and current measurements for mains and generator.
- 8 digital inputs , 6 digital outputs (Dry Contact)

Pushbutton Controls

STOP / START AUTO, TEST, MANUAL LCD PAGE

Input Functions display on LCD

Generator Volts Volts L1-N, L2-N, L3-N
Generator Volts Volts L1-L2, L2-L3, L3-L1

Generator Amps Amps L1, L2, L3
Generator Frequency Hz

Mains Volts Volts L1-N, L2-N, L3-N
Mains Volts Volts L1-L2, L2-L3, L3-L1

 Mains Kva,Kw,Kvar,Kvarh
 L1-N, L2-N, L3-N

 Generator Kva,Kw,Kvar,Kvarh
 L1-N, L2-N, L3-N

Power Factor cosq
Mains Frequency Hz
Engine Speed RPM
Plant Battery Volts Volts
Engine Hours Run Hour

Optional Functions

Engine Oil pressure kPa
Engine Temperature °C

Service Hours Timing Function

SCADA Interface For Monitoring And Remote System Programing

GSM Modem Interface (SMS options)

Remote Start-Stop Interface

Modbus Rtu Communication Interface Port

Alarm Channels

Engine Start/Stop Failure

Over-Current

Under/Over Generator Frequency

Under/Over Speed

Charge Fail

Emergency Stop

Low Oil Pressure

High Engine Temperature Under/Over Generator Voltage

Loss Of Speed Sensing Signal

Mains Out Of Limits

Environmental Testing Standards

CJ400PN Technical Data Sheet 180102 - Page4

Electromagnetic Compatibility

K-Q TSE ISO 9000

Temperature Cold:-25°C

Hot : + 70°C


Humidity

0/40.05 ----

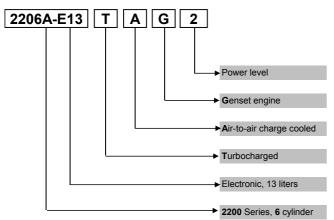
%10-95 non-condesing

Model Codes and General Information

Cukurova Diesel Generator



Perkins 2200 Series Diesel Engine



Information

Power Ratings

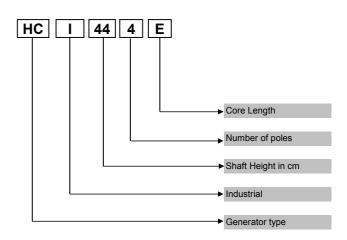
Standby power rating is for the supply of emergency power at variable load for the duration of the non-avalaibality of the mains power supply. No overload capacity is available at this rating. A standby rated engine should be sized for an avarage load factor of 80% based on published standby rating for 500 operating hours per year. Standby ratings should never be applied except in true emergency power failure conditions.

Prime power rating is available for unlimited hours per year with a variable load of which the average engine load factor is 80% of the published power rating, incorporation of a 10% overload for 1 hour in every 12 hours of operation which permitted

Continuous power rating is available for continuous full load operation.No overload is permitted.

Acc. to ISO 3046/1, BS 5514, DIN6271

Newage/Stamford Alternator



Electric Formulas

Values	Formula		
kWe	kWm X E		
kWe	(U x I x 1.73 x pf) / 1000	kVA x pf	
kVA	(U x I x 1.73) / 1000	kWe / pf	
I (Amp)	(kWe x 1000) / (U x 1.73 x pf)	(kVA x 1000) / (U x 1.73)	
Frequency	(Rpm x N°Pole) / (2 x 60)		
Rpm	(2 x 60 x Frequency) / N°Pole		

 kWm:
 Mechanical Power
 I : Current (A)

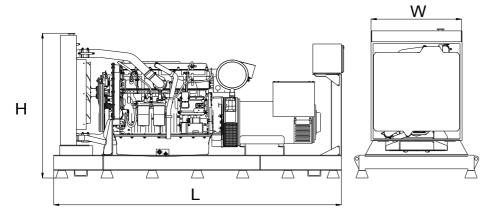
 kWe:
 Electrical Power
 U : Voltage (V)

 pf
 : Power factor
 kVA : Power

: Alternator efficiency Rpm: Revolutions per minute

General Dimensions

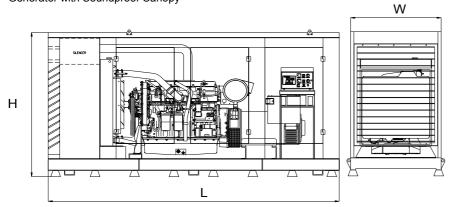
Standard Generator



Length, L 3,2 m Heigth, H 1,97 m Width, W 1,15 m

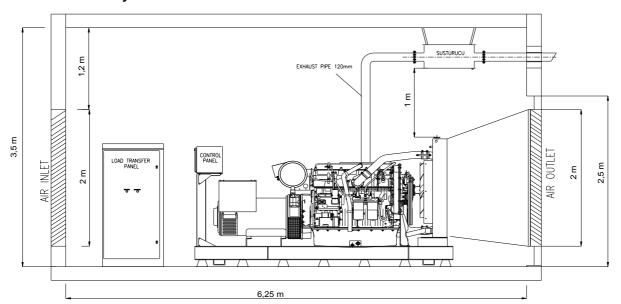
Weight, Total 3450 kg

Generator with Soundproof Canopy



Length, L 4,1 m Heigth, H 2,45 m Width, W 1,4 m Weight, Total 4850 kg

Generator Room Layout



ings, at site consultancy service as well as maintenance and installations manuals will be provided by Cukurova without any charge



CUKUROVA JENERATOR SANAYII TICARET A.S.

<u>Izmir Factory</u> Izmir Factory
Aegean Free Zone
Boss Sokak
No:11, Gaziemir
Izmir, Turkey
Tel: +90 232 252 20 26
Fax: +90 232 252 20 27