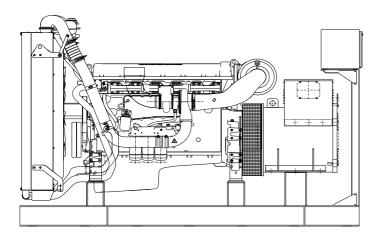
CUKUROVA GENERATOR SYSTEMS

1500 Rpm, 50Hz, 400V

Volvo TAD1345GE diesel engine

Sincro SK315SL alternator









Standard Generator Features

- AMF, Automatic mains failure unit
- Heavy duty type, 6 cylinder, water cooled engine
- ♦ 55°C tropical type radiator
- Starter motor
- ♦ Lead acid battery
- Charging alternator
- > Battery charge redressor
- Heavy duty, brushless type alternator
- Base frame with anti-vibration units
- Industrial type silencers
- ♦ Flexible exhaust compensator
- Block water heater unit
- ♦ Control panel with digital-automatic main control module
- Fan, fan drive, charging alternator drive and all rotating parts covered
- Radiator matrix covered by metal mesh against the mechanical damages
- ♦ Fabricated and welded steel base frame
- Anti-vibration mountings
- Engine and alternator manufacturer test reports
- Factory load, performance and function tests

Optional Features

- Automatic load transfer panel
- Automatic syncronization and power sharing systems
- Soundproof canopy
- Container type enclosers
- Road trailer
- ♦ Job-site trailer
- ♦ Protection circuit breaker
- ♦ Air start
- ♦ Remote type radiator
- ♦ Base fuel tank
- ♦ External type fuel tank
- Automatic fuel transfer system
- Residential silencer

Model	Sta	Standby		Prime	
	kVA	kW	kVA	kW	
CJ500VS	495	396	450	360	

APPLICATION DATA

Volvo TAD1345GE Engine

Standard Features

The TAD1345GE is a powerful, reliable and economical Generating Set Diesel built on the dependable Volvo in-line six design.

Durability & low noise

Designed for easy, fast and most economical installation. Well-balanced to produce smooth and vibration-free operation with low noise level.

To maintain a controlled working temperature in cylinders and combustion chambers, the engine is equipped with piston cooling. The engine is also fitted with replaceable cylinder liners and valve seats/guides to ensure maximum durability and service life of the engine.

Low exhaust emission

The state of the art, high-tech injection and highly efficient charge air system with low internal losses contributes to excellent combustion and low fuel consumption.

The TAD1345GE is EU Stage 2 emission certified.

Easy service & maintenance

Easily accessible service and maintenance points contribute to the ease of service of the engine.

Engine and Block

- Cast iron cylinder block with optimum distribution of forces without the block being unnessarily heavy.
- ♦Wet, replaceable cylinder liners
- ♦Piston cooling for low piston temperature and reduced ring temperature
- ♦Tapered connecting rods for increased piston lifetime
- ◆Crankshaft induction hardened bearing surfaces and fillets with seven bearings for moderate load on main and high-end bearings
- Case hardened and Nitrocarburized transmission gears for heavy duty operation
- ♦Keystone top compression rings for long service life
- Viscous type crankshaft vibration dampers to withstand single bearing alternator torsional vibrations
- ♦Replaceable valve guides and valve seats
- Over head camshaft and four valves per cylinder

Model	Standby kW		Prime kW	
Model	Gross	Net	Gross	Net
TAD1345GE	441	431	398	388

Cooling System

Type Tropical, heavy duty type

Ambient temperature, °C 55 Engine+Radiator coolant cap., Liters 44

♦ Efficient cooling with accurate coolant control through a water distribution duct in the cylinder block. Reliable sleeve thermostat with minimum pressure drop

- ◆Belt driven coolant pump with high degree of efficiency
- Electronically controlled viscous fan drive provides lower noise and fuel consumption
- ◆Coolant filter as standard

Fuel System

Type of injection system Direct injection
Fuel injecter Electronic unit injector
Governor type Electronic/EMS2

- ٥
- ◆Fuel prefilter with water separator and water-in-fuel indicator / alarm
- ♦Gear driven low-pressure fuel pump
- Fine fuel filter with manual feed pump and fuel pressure switch
- ♦Electronic high pressure unit injectors

Fuel Consumption

grams per kWh %100 Load 196 g/kWh %75 Load 197 g/kWh %50 Load 198 g/kWh %25 Load 211 g/kWh

Technical Specifications

Manufacturer VOLVO
Model TAD1345GE

Type 4 cycle, water-cooled, diesel engine

Number of cylinders 6

Cylinder arrangement Vertical in-line
Displacement, Liters 12.78
Bore X Stroke, mm 131 X 158
Compression Ratio 18.1:1
Combustion System Direct injection

Aspiration Turbocharged, air-to-air charge cooled Rotation Anti-clockwise viewed on flywheel

Gross engine power, kWb 441
Fan Power, kWm 10
Exhaust gas temp.(after turbo), °C 570
Exhaust gas flow (after turbo),m² / min 58.3
Mean piston speed, m / s 7.9

Lubricating System

Type Pressurized Capacity, Liters 36
Lub oil pressure , bar 3,7-5.2

- ◆Full flow oil cooler
- Full flow disposable spin-on oil filter, for extra high filtration
 The lubricating oil level can be measured during operation
- ♦Gear type lubricating oil pump, gear driven by the transmission

Electrical System

Alternator Bosch 80 A
Starter motor (DC) Melco, 24 Volt

Starter motor power 7 kW

◆EngineManagementSystem(EMS2), an electronically controlled processing system which optimizes engine performance. It also includes advanced facilities for diagnostics and fault tracing

*Possibility to perform a start battery test according to the NCPA requirements via CAN bus signals.

Sensors for oil pressure, oil temp, boost pressure, boost temp, coolant temp, fuel temp, water in fuel, fuel pressure and two speed sensors.

Sincro SK315SL Alternator

Standard Features

Electrical performance

Class H insulation

Windings are vacumed under pressurized polyester resin and varnished Standard 12-wire re-connectable winding, 2/3 pitch

....

High efficiency and motor starting capacity

Model	Standby		Prime	
Model	kVA	kW	kVA	kW
SK315SL	495	396	450	360

Protection degree

Sincro alternators are standard IP23

All the rotating and electrically energized parts are fully guarded.

Higher protection degree can be supplied on request

Costruction

Single bearing design

Bearings are dimensioned for heavy duty

Steel frame

Cast iron flanges and shields

Automatic Voltage Regulator

BL3 automatic voltage regulator provides 1 % regulation and underspeed

protection

Transient features

Transient voltage drop for rated step load at 0.8 power factor is less than 18%

Single phase operation

All brushless alternators can be connected for single pase use

Standards

Sincro alternators conforms to the main international standards and regulations:

IEC 34.1, IEC 34.5, IEC 34.22, EN55011, EN50081-1, EN50082-2

Technical Specifications

Manufacturer SINCRO Model SK315SL

Type 4-Poles, Rotating Field, Brushless

Standby power at rated voltage, kVA Efficiency, % 93.8 Power factor 0.8 Phase 3 Frequency, Hz 50 Speed, Rpm 1500 400 Voltage, V Excitation Self excited Stator windings 2/3 Pitch factor

Regulation AVR, Automatic Voltage Regulator

 Voltage Regulator
 DBL 1

 Voltage Regulation, %
 ± 0,25

 THC
 < 2.5%</td>

 THF
 < 2.5%</td>

 Short circuit current
 >300 % In

 Insultion class
 H

 Leads
 12

Construction Single bearing, direct coupled

Connection WYE Protection class IP23

Optional Equipment

♦N° 3 Thermal contacts N.C. (N.O. On request)

♦Protection IP23

♦Protection IP44 (90 % of output power)

♦N° 1 PT100 on the beraing

◆Tropicialized winding

◆Device for parallel operation with other alternators

♦Space heaters 230V

♦N° 3 Thermistor PTC

♦N° 3 Thermoresistors PT100

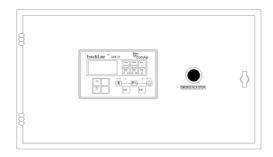
♦N° 1 Potentiometer for voltage remote control

◆Special voltages

control panel CJ500VS

Control Panel

Standard Equipments



♦ComAp InteliLiteNT AMF25 digital automatic control module

◆Emergency stop button

•

♦

٥

•

ComAp InteliLiteNT AMF25 Control Module

Description

- ♦The model AMF25 is an Automatic Mains Failure Control module.
- ♦The modul is used to monitor a mains supply and automaticlly start a standby generator set.
- The module also provides indication of operational status and fault conditions automaticly shutting down the genset and indicating failures by means of an LCD display, and appropriate flashing LED on the front panel.
- Selected timers and alarms can be altered by the user from the front panel.
- ♦Alterations to the system are made using USB and a PC. This interface also provides real time diagnostic facilities

Specifications

- ♦180mm x 120mm dimensions
- ♦Graphic 128 x 64 pixel display
- Developed 16-bit Microprocessor design
- ◆Easy comprehended display
- ♦LED mimic diagram
- ♦SMS messaging capability with suitable GSM Modem
- ◆PC software is MS Windows based and allows the operator to control the
- hodule from a remote location (with USB)
- Easy pushbutton controls
- $\diamond \mbox{System}$ parameters can be adjusted manually from the front panel
- kVA,kW ve Cosφ measurements
- ♦Communication with MODEM / Ethernet
- ♦Modbus RTU
- ♦User selectable RS232 or RS485 communications.
- ♦3 analog inputs, 7 digital inputs, 7 digital outputs

Pushbutton Controls

STOP / START AUTO, TEST, MANUAL MODE SELECTOR LCD PAGE Input Functions display on LCD

Generator Volts Volts L1-N, L2-N, L3-N
Generator Volts Volts L1-L2, L2-L3, L3-L1

Generator Amps L1, L2, L3

Generator Frequency Hz

 Mains Volts
 Volts L1-N, L2-N, L3-N

 Mains Volts
 Volts L1-L2, L2-L3, L3-L1

Mains FrequencyHzEngine SpeedRPMPlant Battery VoltsVoltsEngine Hours RunHour

Analog Input Functions

Engine Oil pressure kPa
Fuel Level %
Engine Temperature °C

Alarm Channels

Under/Over Generator Voltage

Over-Current

Under/Over Generator Frequency

Under/Over Speed Charge Fail Emergency Stop

Low Oil Pressure

High Engine Temperature

Fail to Start

Low/High DC Battery Voltage Generator Phase Rotation Error Loss of Speed Sensing Signal

Mains Out of Limits

Environmental Testing Standards

Electromagnetic Compatibility

BS EN 50081-2:1992 and EN 61000-6-4:2000 EMC, Emission Standards for the Industrial Environment

EN 61000-6-2:1999 EMC, Immunity Standards for the Industrial Environment

Temperature

Cold : BS EN 60068-2-1 to -20°C/-40°C Hot : BS EN 60068-2-2 to 70°C

Electrical Safety

BS EN 60950 Low Voltage Dirctive/Safety of information technology

equipments, including electrical business equipment

Optional Accessories


RS232 Extension Board RS485 Extension Board

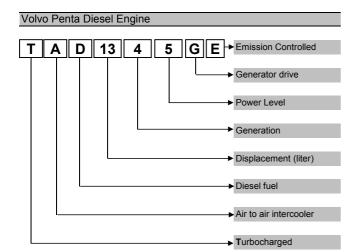
Ethernet Plug-in Module

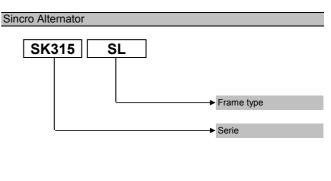
GSM Plug-in Module

Remote Annunciator

Model Codes and General Information







Information

Power Ratings

Standby power rating is for the supply of emergency power at variable load for the duration of the non-avalaibality of the mains power supply. No overload capacity is available at this rating. A standby rated engine should be sized for an avarage load factor of 80% based on published standby rating for 500 operating hours per year. Standby ratings should never be applied except in true emergency power failure conditions.

Prime power rating is available for unlimited hours per year with a variable load of which the average engine load factor is 80% of the published power rating, incorporation of a 10% overload for 1 hour in every 12 hours of operation which permitted

Continuous power rating is available for continuous full load operation.No overload is permitted.

Acc. to ISO 3046/1, BS 5514, DIN6271

Electric Formulas

➤ Standby Power - kVA

Cukurova generator

Values	Formula		
kWe	kWm X E		
kWe	(U x I x 1.73 x pf) / 1000	kVA x pf	
kVA	(U x I x 1.73) / 1000	kWe / pf	
I (Amp)	(kWe x 1000) / (U x 1.73 x pf)	(kVA x 1000) / (U x 1.73)	
Frequency	(Rpm x N°Pole) / (2 x 60)		
Rpm	(2 x 60 x Frequency) / N°Pole		

 kWm:
 Mechanical Power
 I : Current (A)

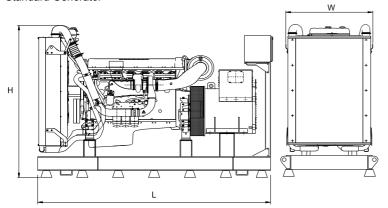
 kWe:
 Electrical Power
 U : Voltage (V)

 pf
 : Power factor
 kVA : Power

: Alternator efficiency Rpm: Revolutions per minute

General Dimensions

Standard Generator



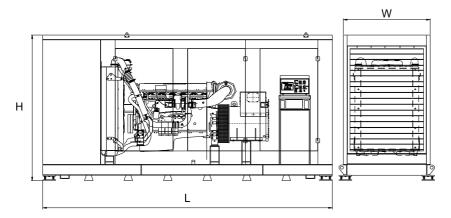
 Length, L
 3,1 m

 Heigth, H
 2,2 m

 Width, W
 1,2 m

Weight, Total 3400 kg

Generator with Soundproof Canopy



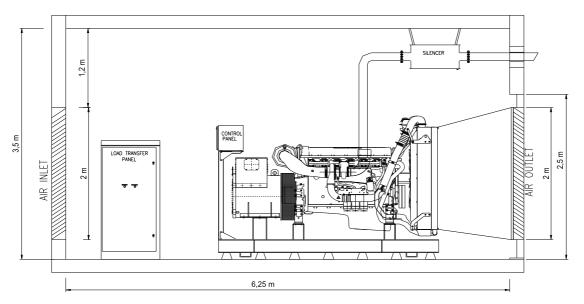
 Length, L
 4,1 m

 Heigth, H
 2,8 m

 Width, W
 1,5 m

 Weight, Total
 5100 kg

Generator Room Layout



Above drawings dimensions and weights are only for guidence. For installation design of your specific application, necessary certified drawings, at site consultancy service as well as maintenance and installations manuals will be provided by Cukurova without any charge Specifications may change without notice



CUKUROVA JENERATOR SANAYII TICARET A.S.

Izmir Factory
Aegean Free Zone, Boss Sokak
No:11, Gaziemir - Izmir, Turkey
Tel: +90 232 252 2026

Istanbul Export Sales Office Ankara Yolu, Tuzla Tersane Kavşağı No:26 34947 Tuzla-Istanbul, Turkey Tel:+90 216 395 3460 Fax:+90 216 395 5453

Mail:info@cukurovapower.com