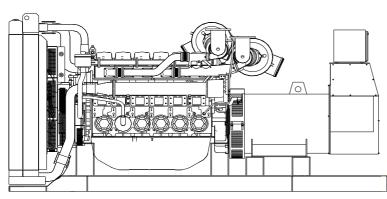
CUKUROVA GENERATOR SYSTEMS

1500 Rpm, 50Hz, 400V

Perkins 4006-23TAG3A diesel engine

Stamford HCI 634 H alternator









Standard Generator Features

- AMF, Automatic mains failure unit
- Heavy duty type, 6 cylinder, water cooled engine
- ♦ 50°C tropical type radiator
- Starter motor
- Lead acid battery
- Charging alternator
- Battery charge redressor
- Heavy duty, brushless type alternator
- ♦ Base frame with anti-vibration units
- Industrial type silencers
- ♦ Flexible exhaust compensator
- Block water heater unit
- ♦ Control panel with digital-automatic main control module
- Fan, fan drive, charging alternator drive and all rotating parts covered
- Radiator matrix covered by metal mesh against the mechanical damages
- Fabricated and welded steel base frame
- Anti-vibration mountings
- Engine and alternator manufacturer test reports
- ♦ Factory load, performance and function tests

Optional Features

- Automatic load transfer panel
- Automatic syncronization and power sharing systems
- Soundproof canopy
- Container type enclosers
- ♦ Road trailer
- ♦ Job-site trailer
- Protection circuit breaker
- ♦ Air star
- ♦ Remote type radiator
- ♦ Base fuel tank
- ♦ External type fuel tank
- ♦ Automatic fuel transfer system
- Residential silencer

Model	Standby		Prime	
	kVA	kW	kVA	kW
CJ900PN	898,7	718,9	804,1	643,2

Prime kW

APPLICATION DATA

Perkins 4006-23TAG3A Engine

Standard Features

Economic power

- Individual four valve per cylinder heads give optimised gas flows
- Unit fuel injectors ensure ultra fine fuel atomisation and hence controlled rapid combustion
- ◆Commonality of components with other engines in the 4000 Series family allows reduced parts stocking levels

Reliable power

- Developed and tested using latest engineering techniques
- ♦Piston temperatures are controlled by an advanced gallery jet cooling sys.
- ♦Tolerant of a wide range of temperatures without derate
- Over 4,000 distributors and dealers in 160 countries

Clean, efficient power

- Exceptional power to weight ratio and compact size give optimum power density for easier transportation and installation
- Designed to provide excellent service access for easy of maintenance
- Engines designed to comply with major international standards
- ♦Low gaseous emissions that will satisfy the requirements of 1/2 TA Luft

Standards

♦ UK MOD, BS5750, ISO9001, BS5514/1-1982, ISO 3046/1, ISO 8528/1

Model	Gross	Net	Gross	Net
4006-23TAG3A	786	760	705	679

Standby kW

Lubricating System

Type Pressurized
Capacity, Liters 113.4
Lub oil pressure (min), MPa 0.24

- ♦Wet sump with filler and dipstick
- ◆Lubrication oil filters
- Oil cooler with separate filter header

Fuel System

Type of injection system Direct injection
Fuel injection pump Combined unit injector

Delivery/hour at 1500rev/min, Liters 660

Governor type Heinzmann digital governor

governing to ISO 8528-5 Class G2

- Direct fuel injection system, fuel lift pump
- ◆Fuel cooler

Technical Specifications

Manufacturer PERKINS
Model 4006-23TAG3A

Type 4 cycle, water-cooled, diesel engine

Number of cylinders

Cylinder arrangement Vertical in-line
Displacement, Liters 22.921
Bore X Stroke, mm 160 X 190
Compression Ratio 13.6:1
Combustion System Direct injection

Aspiration Turbocharged, air-to-air charge cooled Rotation Anti-clockwise viewed on flywheel

Gross engine power, kWb 786
Fan Power, kWm 26
BMEP gross, bar 27,34
Combustion air flow, m³ / min 73
Exhaust gas temp.(after turbo), °C 500
Exhaust gas flow (after turbo),m³ / min 193
Mean piston speed, m / s 9,5

Electrical System

Alternator 24 Volt with integral regulator

Starter motor (DC) 24 Volt Starter motor power 7.5 kW

High coolant temperature switch

♦Low oil pressure switch

Fuel Consumption

%100 Load 214 g/kWh %75 Load 213 g/kWh %50 Load 213 g/kWh

Cooling System

Type Tropical, heavy duty type

Ambient temperature, °C 50
Engine+Radiator coolant cap., Liters 105
Jacket coolant flow, Liters / sec 10

Cooling min airflow, m³ / min 1200 (at 50°C)

- ♦Twin thermostats, water pump
- System designed for ambients up to 50°C
- ◆Radiator supplied loose incorporating air-to-air charge cooler

Optional Equipments

- ♦ Heavy-duty air cleaners paper element with pre-cleaner
- Changeover lubricating oil filter
- ◆Changeover fuel oil filter
- Immersion heater with thermostat
- Additional manuals
- 4 metre wiring harness

Newage/Stamford HCI 634 H Alternator

Standard Features

Winding&Electrical Performance

All generator stators are wound to 2/3 pitch. This eliminates triplen (3rd, 9th, 15th...) harmonics on the voltage waveform and is found to be the optimum design for trouble-free supply of non-linear loads. The 2/3 pitch design avoids excessive neutral currents sometimes seen with higher winding pitches, when in parallel with the mains. A fully connected damper winding reduces oscillations during paralelling. This winding, with the 2/3 pitch and carefully selected pole and tooth designs, ensures very low waveform distortion.

MX321 AVR

This sophisticated Automatic Voltage Regulator(AVR) is incorporated into the Stamford Permanent Magnet Generator(PMG) system and is fitted as standard to generators of this type.

The PMG provides power via the AVR to the main exciter, giving a source of constant excitation power independent of generator output. The main exciter, output is then fed to the main rotor, through a full wave bridge, protected by a surge suppressor. The AVR has in built protection against sustained over - excitation, caused by internal or external faults. This de- excites the machine after a minimum of 5 seconds. Over voltage protection is built-in and short circuit level adjustments is an optional facility.

Terminals&Terminal Box

Standard generators feature a main stator with 6 ends brought out to the terminals, which are mounted on the frame at the non-drive end of the generator. A sheet steel terminal box contains the AVR and provides ample space for the customers' wiring and gland arrangements. It has removable panels for easy access.

Shaft&Keys

All generator rotors are dynamically balanced to better than BS6861:Part 1 Grade 2.5 for minimum vibration in operation. Two bearing generators are balanced with a half key.

Insulation / Impregnation

The insulation system is class 'H'

All wound components are impregnated with materials and processes designed specifically to provide the high build required for static windings and the high mechanical strength required for rotating components.

Standards

Newage Stamford industrial generators meet the requirements of **BS EN** 60034 and the relevent section of other international standards such as **BS5000,VDE0530, NEMA MG1-32, IEC34, CSA C22.2-100, AS1359** Other standards and certifications can be considered on request

Quaility Assurance

Generators are manufactured using production procedures having a quality assurance level to BS EN ISO 9001.

Model	Standby		Prime	
Wodei	kVA	kW	kVA	kW
HCI 634 H	1010	808	940	752

Technical Specifications

Manufacturer NEWAGE / STAMFORD

Model HCI 634 H

Type 4-Poles, Rotating Field, Brushless

Standby power at rated voltage, kVA 1010 Efficiency, % 94.7 Power factor 0.8 Phase 3 50 Frequency, Hz 1500 Speed, Rpm Voltage, V 380/415 Excitation Self excited Stator windings 2/3 Pitch factor

Regulation AVR, Automatic Voltage Regulator

Voltage Regulator MX321
Voltage Regulation, % ± 0.5

R.F.I Suppression BS EN 61000-6-2 & BS EN 61000-6-4

VDE0875G, VDE 0875N

Waveform distortion No Load <1.5% Non distorting balanced

linear load<5.0%

Rotor Dynamic balanced

Overspeed, Rpm 2250
Short circuit current < 300%
TIF Less than 50

Insultion class H

Construction Single bearing, direct coupled

Coupling Flexible

Stator winding Double layer concentric

Connection WYE
Protection class IP23
Cooling air volume,m³ / sec 1.614

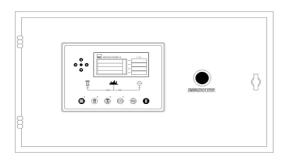
Optional Equipment

- ♦Temperature Indication RTD's
- ♦Winding Protection Thermistors
- ◆Anti Condensation Heaters
- ♦Air Filters
- ♦Quadrature Droop kit for Parallel Operation
- ◆Power factor Controller
- ◆Diode Failure Unit
- ◆Excitation Loss Module
- ◆Manual Voltage Regulator

control panel CJ900PN

Control Panel

Standard Equipments



◆Deeapse 7320 digital automatic control module

Emergency stop button

- ٥
- **\$**
- **\$**
- **\$**
- **\$**

Deepsea 7320 Control Module

Description

- ♦The model 7320 is an Automatic Mains Failure Control module.
- The modul is used to monitor a mains supply and automaticlly start a standby generator set.
- The module also provides indication of operational status and fault conditions automaticly shutting down the genset and indicating failures by means of an LCD display, and appropriate flashing LED on the front panel.
- Selected timers and alarms can be altered by the user from the front panel.
- ◆Alterations to the system are made using USB and a PC. This interface also provides real time diagnostic facilities

Specifications

- ♦240mm x 181mm dimensions
- ♦70mm x 40mm dimensions, 4 segment grafical LCD monitor
- ◆Developed 16-bit Microprocessor design
- ◆Easy comprehended display (Hid-Til-Lit SMD LED technology)
- ♦LED mimic diagram
- SMS messaging capability with suitable GSM Modem
- PC software is MS Windows based and allows the operator to control the module from a remote location (with USB)
- ◆Easy pushbutton controls
- System parameters can be adjusted manually from the front panel
- ♦kVA,kW ve Cosφ measurements
- ♦Communication with MODEM / Ethernet
- ♦Modbus RTU
- ♦User selectable RS232 or RS485 communications.
- ♦4 analog inputs, 8 digital inputs, 6 digital outputs

Pushbutton Controls

STOP / START AUTO, TEST, MANUAL LCD PAGE

Input Functions display on LCD

 Generator Volts
 Volts L1-N, L2-N, L3-N

 Generator Volts
 Volts L1-L2, L2-L3, L3-L1

 Generator Amps
 Amps L1, L2, L3

Generator Frequency Hz

 Mains Volts
 Volts L1-N, L2-N, L3-N

 Mains Volts
 Volts L1-L2, L2-L3, L3-L1

Mains Frequency Hz
Engine Speed RPM
Plant Battery Volts
Engine Hours Run Hour

Optional Input Functions

Engine Oil pressure	kPa	
Fuel Level	%	
Engine Temperature	°C	

Alarm Channels

Under/Over Generator Voltage

Over-Current

Under/Over Generator Frequency

Under/Over Speed

Charge Fail

Emergency Stop

Low Oil Pressure

High Engine Temperature

Fail to Start

Low/High DC Battery Voltage

Reverse Power

Generator Phase Rotation Error

Reverse Power

Loss of Speed Sensing Signal

Mains Out of Limits

Environmental Testing Standards

Electromagnetic Compatibility

BS EN 50081-2:1992 and EN 61000-6-4:2000 EMC, Emission Standards for the Industrial Environment

EN 61000-6-2:1999 EMC, Immunity Standards for the Industrial Environment

Vibration

BS EN 60068-2-6 Ten sweeps (up and back down) at 1 octave/minute in each of the three major axes.

5Hz to @ +/-7.5mm constant displacement.

8Hz to 500Hz 2gn constant acceleration.

Temperature

Cold: BS EN 60068-2-1 to -30°C Hot: BS EN 60068-2-2 to 70°C

Humidity

BS EN 2011 part 2.1 93% RH @ 40° for 48 hours

Shock

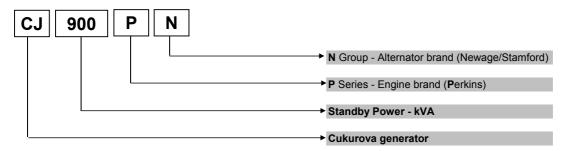
BS EN 6068-2-27 Three half sine shocks in each of the three major axes 15gn amplitude.11mS duration.

Electrical Safety

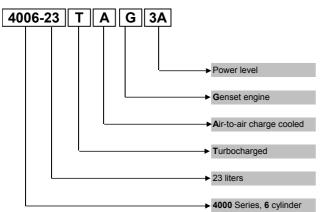
BS EN 60950 Low Voltage Dirctive/Safety of information technology equipments, including electrical business equipment

Model Codes and General Information

Cukurova Diesel Generator



Perkins 4000 Series Diesel Engine



Information

Power Ratings

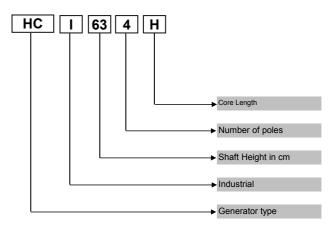
Standby power rating is for the supply of emergency power at variable load for the duration of the non-avalaibality of the mains power supply.No overload capacity is available at this rating.A standby rated engine should be sized for an avarage load factor of 80% based on published standby rating for 500 operating hours per year.Standby ratings should never be applied except in true emergency power failure conditions.

Prime power rating is available for unlimited hours per year with a variable load of which the average engine load factor is 80% of the published power rating, incorporation of a 10% overload for 1 hour in every 12 hours of operation which permitted

Continuous power rating is available for continuous full load operation.No overload is permitted.

Acc. to 3046/1, BS 5514, DIN6271

Newage/Stamford Alternator



Electric Formulas

Values	Formula		
kWe	kWm X E		
kWe	(U x I x 1.73 x pf) / 1000	kVA x pf	
kVA	(U x I x 1.73) / 1000	kWe / pf	
I (Amp)	(kWe x 1000) / (U x 1.73 x pf)	(kVA x 1000) / (U x 1.73)	
Frequency	y (Rpm x N°Pole) / (2 x 60) (2 x 60 x Frequency) / N°Pole		
Rpm			

 kWm: Mechanical Power
 I : Current (A)

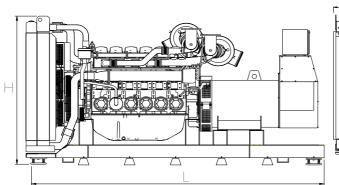
 kWe: Electrical Power
 U : Voltage (V)

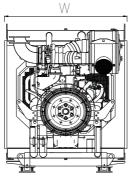
 pf : Power factor
 kVA : Power

E : Alternator efficiency Rpm: Revolutions per minute

General Dimensions

Standard Generator





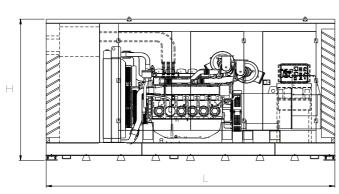
 Length, L
 4,15 m

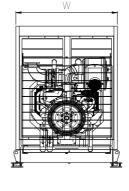
 Heigth, H
 2,35 m

 Width, W
 1,65 m

 Weight, Total
 5.500 kg

Generator with Soundproof Canopy





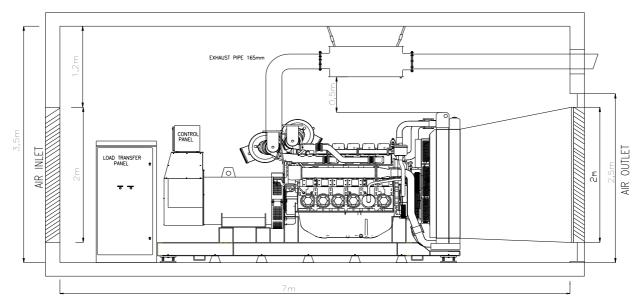
 Length, L
 5,4 m

 Heigth, H
 2,85 m

 Width, W
 2 m

 Weight, Total
 7.150 kg

Generator Room Layout



Above drawings dimensions and weights are only for guidence. For installation design of your specific application, necessary certified drawings, at site consultancy service as well as maintenance and installations manuals will be provided by Cukurova without any charge



ÇUKUROVA JENERATÖR SANAYİİ TİCARET A.Ş.

Head Office
Ankara Caddesi No:194
Bornova / İzmir
Tel: +90 232 252 20 26
Fax: +90 232 252 20 27
izm@cukurovapower.com

<u>Istanbul</u>
E-5 Yan yol üzeri Orta Mah. Kanuni
Sokak No:1 Kartal / İstanbul
Tel : +90 216 625 15 00
Fax : +90 216 451 22 30

Adana

Kanuni Zeytinli Mah. T.Cemal Beriker
Blv. No:695 Seyhan / Adana
Tel:+90 322 441 00 99
Fax:+90 322 441 11 21
guturovajanerator@cukurovapower